UNIT	COOLING TOWER	
MODEL #	AT 220-3J18	SCALE NTS

EVAPCO, INC. Evapco

DWG. # REV. T36M1836-DRF-ST DATE 9/19/2024 SERIAL #

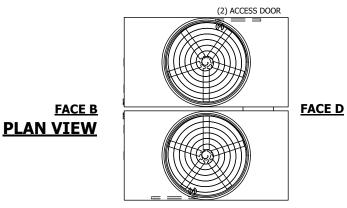
## NOTES:

- 1. (M)- FAN MOTOR LOCATION
- 2. HEAVIEST SECTION IS UPPER SECTION
- 3. MPT DENOTES MALE PIPE THREAD FPT DENOTES FEMALE PIPE THREAD BFW DENOTES BEVELED FOR WELDING **GVD DENOTES GROOVED** FLG DENOTES FLANGE
- 4. +UNIT WEIGHT DOES NOT INCLUDE
- ACCESSORIES (SEE ACCESSORY DRAWINGS)
- 5. MAKE-UP WATER PRESSURE
- 20 psi MIN [137 kPa], 50 psi MAX [344 kPa]
- 6. 3/4" [19MM] DIA. MOUNTING HOLES. REFER TO RECOMENDED STEEL SUPPORT DRAWING.
- 7. DIMENSIONS LISTED AS FOLLOWS:

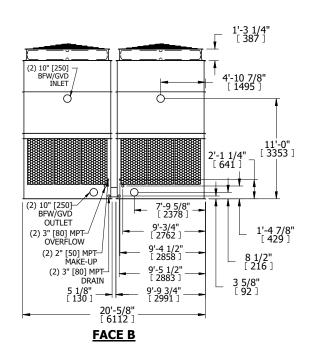
**ENGLISH FT-IN** [METRIC] [mm]

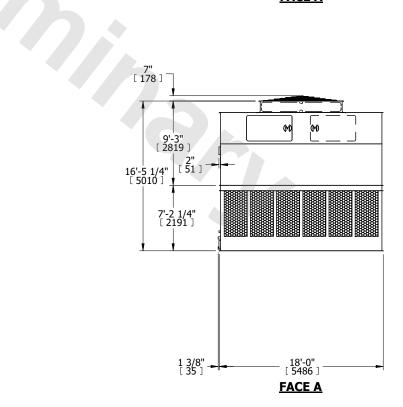


## **FACE C**









DRAWN BY: JLG NO. OF SHIPPING SECTIONS **SHIPPING** OPERATING HEAVIEST SECTION 20620 lbs+ [9355] kg+ 35820 lbs+ [16250] kg+ 6400 lbs+ [2905] kg+ WEIGHT WEIGHT WEIGHT