UNIT	COOLING TOWER		
MODEL #	AT 212-3K24	SCALE NTS	

EVAPCO, INC. Evapeo

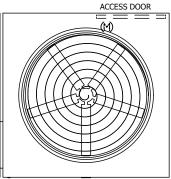
WG. #	T3122436-DRD-ST	REV.
ERIAL #		DATE 3/17/2025

NOTES:

- 1. (M)- FAN MOTOR LOCATION
- 2. HÉAVIEST SECTION IS UPPER SECTION
- 3. MPT DENOTES MALE PIPE THREAD FPT DENOTES FEMALE PIPE THREAD BFW DENOTES BEVELED FOR WELDING GVD DENOTES GROOVED FLG DENOTES FLANGE
- 4. +UNIT WEIGHT DOES NOT INCLUDE ACCESSORIES (SEE ACCESSORY DRAWINGS)
- 5. MAKE-UP WATER PRESSURE 20 psi MIN [137 kPa], 50 psi MAX [344 kPa]
- 6. 3/4" [19MM] DIA. MOUNTING HOLES. REFER TO RECOMMENDED STEEL SUPPORT DRAWING
- 7. DIMENSIONS LISTED AS FOLLOWS: ENGLISH FT-IN [METRIC] [mm]

FACE C

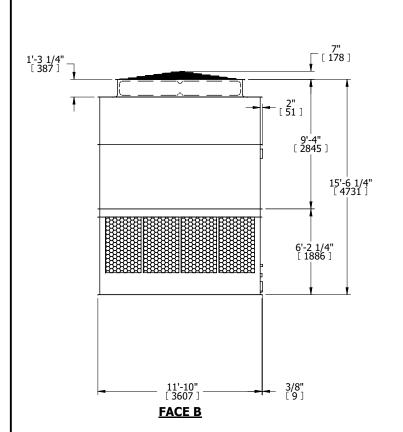
ACCESS DOOR

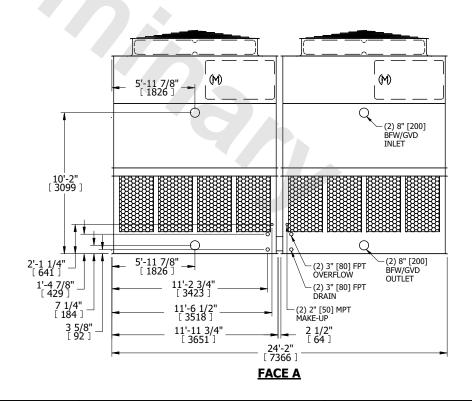


FACE D

FACE A

FACE B
PLAN VIEW





SHIPPING WEIGHT 16260 lbs+ [7380] kg+ OPERATING WEIGHT

28680 lbs+ [13010] kg+

HEAVIEST SECTION WEIGHT

5590 lbs+ [2540] kg+

NO. OF SHIPPING SECTIONS

DRAWN BY: KDS