UNIT	COOLING TOWER	
MODEL #	AT 27-3I36	SCALE NTS




M

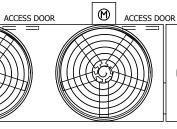
DWG. # CT4C073636-DRA-ST REV. SERIAL # DATE 3/16/2025

NOTES:

- 1. (M)- FAN MOTOR LOCATION
- 2. HEAVIEST SECTION IS FAN/CASING SECTION
- 3. MPT DENOTES MALE PIPE THREAD FPT DENOTES FEMALE PIPE THREAD BFW DENOTES BEVELED FOR WELDING GVD DENOTES GROOVED FLG DENOTES FLANGE
- 4. +UNIT WEIGHT DOES NOT INCLUDE ACCESSORIES (SEE ACCESSORY DRAWINGS)
- 5. 3/4" [19MM] DIA. MOUNTING HOLES. REFER TO RECOMMENDED STEEL SUPPORT DRAWING
- 6. DIMENSIONS LISTED AS FOLLOWS: ENGLISH FT-IN [METRIC] [mm]
- 7. MAKE-UP WATER PRESSURE 20 psi MIN [137 kPa], 50 psi MAX [344 kPa]

FACE C

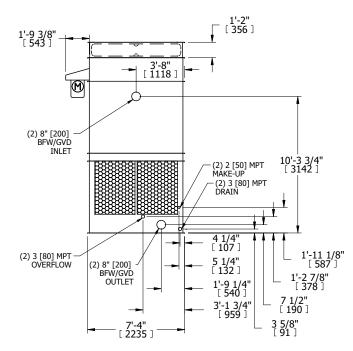


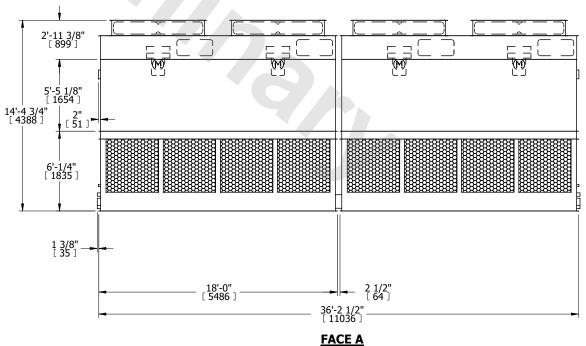






FACE A





SHIPPING 16320 lbs+ [7405] kg+ WEIGHT

FACE B

OPERATING WEIGHT

23920 lbs+ [10850] kg+

HEAVIEST SECTION WEIGHT

5420 lbs+ [2460] kg+

NO. OF SHIPPING SECTIONS

DRAWN BY: MBG