| UNIT    | COOLING TOWER |           |  |
|---------|---------------|-----------|--|
| MODEL # | AT 212-3I24   | SCALE NTS |  |

EVAPCO, INC. EVapco

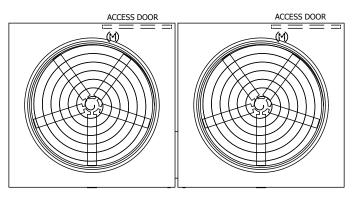
| WG. #   | T3122436-DRD-ST | REV.           |
|---------|-----------------|----------------|
| ERIAL # |                 | DATE 3/17/2025 |

## NOTES:

- 1. (M)- FAN MOTOR LOCATION
- 2. HÉAVIEST SECTION IS UPPER SECTION
- 3. MPT DENOTES MALE PIPE THREAD FPT DENOTES FEMALE PIPE THREAD BFW DENOTES BEVELED FOR WELDING GVD DENOTES GROOVED FLG DENOTES FLANGE
- 4. +UNIT WEIGHT DOES NOT INCLUDE ACCESSORIES (SEE ACCESSORY DRAWINGS)
- 5. MAKE-UP WATER PRESSURE 20 psi MIN [137 kPa], 50 psi MAX [344 kPa]
- 6. 3/4" [19MM] DIA. MOUNTING HOLES. REFER TO RECOMMENDED STEEL SUPPORT DRAWING
- 7. DIMENSIONS LISTED AS FOLLOWS: ENGLISH FT-IN [METRIC] [mm]

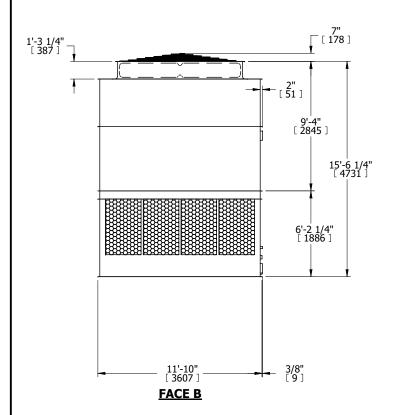
## **FACE C**

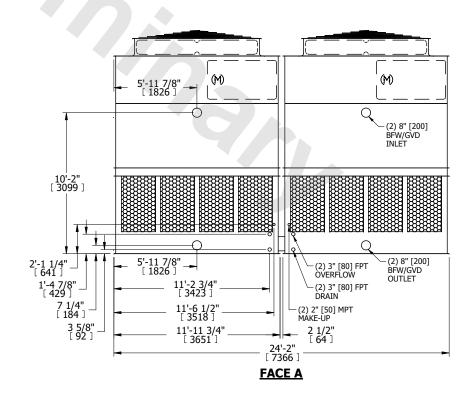
FACE B PLAN VIEW



FACE D

**FACE A** 





SHIPPING WEIGHT 15880 lbs+ [7205] kg+ OPERATING WEIGHT 28300 lbs+ [12840] kg+ HEAVIEST SECTION WEIGHT 5400 lbs+ [2450] kg+ NO. OF SHIPPING SECTIONS 4 DRAWN BY: KDS