UNIT	NIT COOLING TOWER	
MODEL #	AT 228-3K24	SCALE NTS

EVAPCO, INC. Evapco

HEAVIEST SECTION

WEIGHT

DWG. # T4282436-DRA-ST REV. SERIAL # DATE 3/6/2025

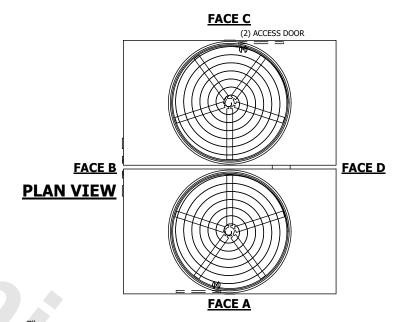
DRAWN BY: MER

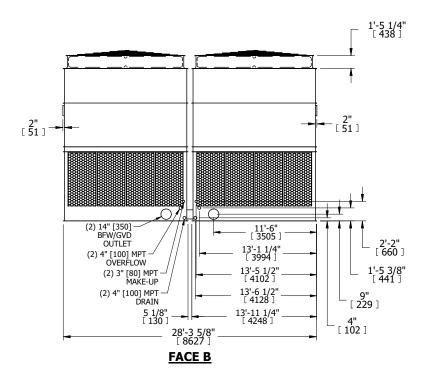
NOTES:

SHIPPING

WEIGHT

- 1. (M)- FAN MOTOR LOCATION
- 2. HÉAVIEST SECTION IS UPPER SECTION
- 3. MPT DENOTES MALE PIPE THREAD
 FPT DENOTES FEMALE PIPE THREAD
 BFW DENOTES BEVELED FOR WELDING
 GVD DENOTES GROOVED
 FLG DENOTES FLANGE
 PE DENOTES PLAIN END
- 4. +UNIT WEIGHT DOES NOT INCLUDE ACCESSORIES (SEE ACCESSORY DRAWINGS)
- 5. MAKE-UP WATER PRESSURE 20 psi MIN [137 kPa], 50 psi MAX [344 kPa]
- 3/4" [19MM] DIA. MOUNTING HOLES. REFER TO RECOMMENDED STEEL SUPPORT DRAWING
- 7. DIMENSIONS LISTED AS FOLLOWS: ENGLISH FT-IN [METRIC] [mm]



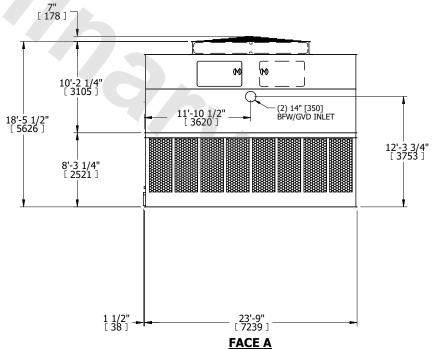


OPERATING

WEIGHT

67040 lbs+ [30410] kg+

34400 lbs+ [15605] kg+



11640 lbs+ [5280] kg+

NO. OF SHIPPING SECTIONS