UNIT	COOLING TOWER		
MODEL#	AT 114-2L18	SCALE	NTS

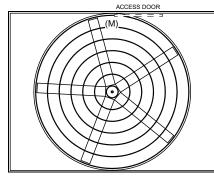
EVAPCO, INC. Evapeo

DWG. # T4141824-DRA-ST	REV	-
SERIAL#	DATE:	3/4/2025

NOTES:

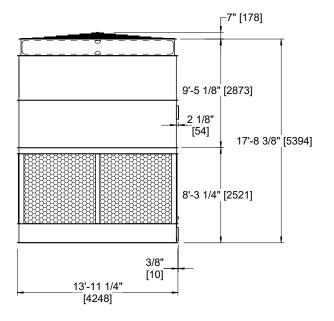
- 1. (M)- FAN MOTOR LOCATION
- 2. HEAVIEST SECTION IS FAN/CASING SECTION
- 3. MPT DENOTES MALE PIPE THREAD
 FPT DENOTES FEMALE PIPE THREAD
 BFW DENOTES BEVELED FOR WELDING
 GVD DENOTES GROOVED
 FLG DENOTES FLANGE
- 4. +UNIT WEIGHT DOES NOT INCLUDE ACCESSORIES (SEE ACCESSORY DRAWINGS)
- 5. 3/4" [19MM] DIA. MOUNTING HOLES. REFER TO RECOMMENDED STEEL SUPPORT DRAWING
- 6. DIMENSIONS LISTED AS FOLLOWS: ENGLISH FT-IN [METRIC] [mm]
- 7. MAKE-UP WATER PRESSURE 20 psi MIN [137 kPa], 50 psi MAX [344 kPa]

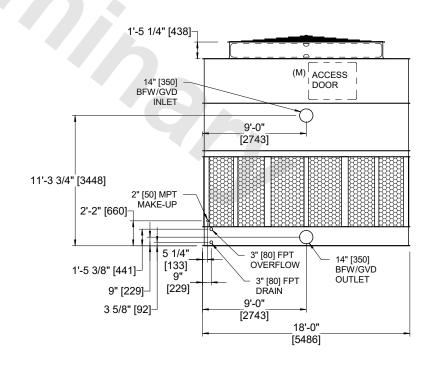




FACE D

FACE A





FACE B

PLAN VIEW

FACE B

FACE A

SHIPPING WEIGHT 15650 lbs+ [7100] kg+ OPERATING WEIGHT 25360 lbs+ [11505] kg+ HEAVIEST SECTION 10420 lbs+ [4730] kg+ NO. OF SHIPPING WEIGHT NO. OF SHIPPING WEIG

DRAWN BY: JLG