| UNIT | COOLING TO | WER |
|---------|------------|-----------|
| MODEL # | AT 39-2K36 | SCALE NTS |



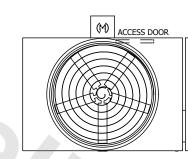
DWG. # T3093624-DRD-ST REV. SERIAL # DATE 3/15/2025

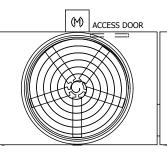
(M)

NOTES:

- 1. (M)- FAN MOTOR LOCATION
- 2. HÉAVIEST SECTION IS UPPER SECTION
- 3. MPT DENOTES MALE PIPE THREAD
 FPT DENOTES FEMALE PIPE THREAD
 BFW DENOTES BEVELED FOR WELDING
 GVD DENOTES GROOVED
 FLG DENOTES FLANGE
- 4. +UNIT WEIGHT DOES NOT INCLUDE ACCESSORIES (SEE ACCESSORY DRAWINGS)
- 5. MAKE-UP WATER PRESSURE 20 psi MIN [137 kPa], 50 psi MAX [344 kPa]
- 6. 3/4" [19MM] DIA. MOUNTING HOLES. REFER TO RECOMENDED STEEL SUPPORT DRAWING.
- 7. DIMENSIONS LISTED AS FOLLOWS: ENGLISH FT-IN [METRIC] [mm]

FACE B
PLAN VIEW



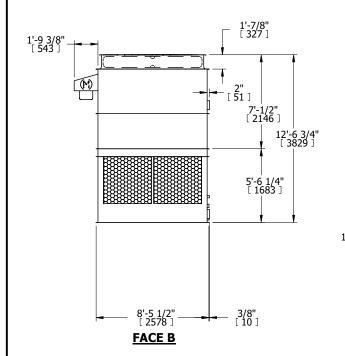


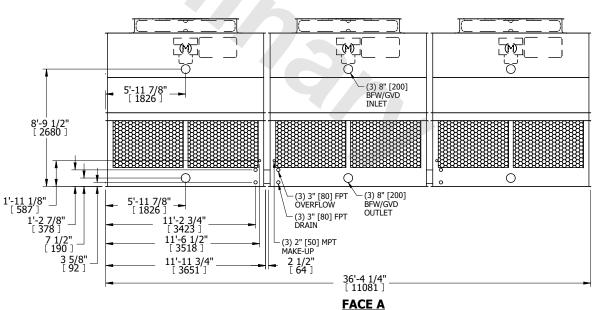
FACE C

FACE D

ACCESS DOOR

FACE A





SHIPPING WEIGHT 16440 lbs+ [7460] kg+ OPERATING WEIGHT

28020 lbs+ [12710] kg+

HEAVIEST SECTION WEIGHT

3580 lbs+ [1625] kg+

NO. OF SHIPPING SECTIONS

DRAWN BY: JLG