UNIT	COOLING TOWER		
MODEL #	AT 212-3I24	SCALE NTS	

EVAPCO, INC. EVapco

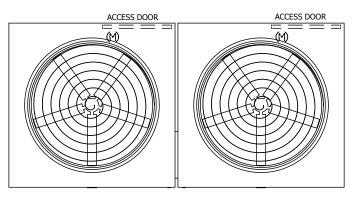
WG. #	T3122436-DRD-ST	REV.
ERIAL #		DATE 3/17/2025

## NOTES:

- 1. (M)- FAN MOTOR LOCATION
- 2. HÉAVIEST SECTION IS UPPER SECTION
- 3. MPT DENOTES MALE PIPE THREAD FPT DENOTES FEMALE PIPE THREAD BFW DENOTES BEVELED FOR WELDING GVD DENOTES GROOVED FLG DENOTES FLANGE
- 4. +UNIT WEIGHT DOES NOT INCLUDE ACCESSORIES (SEE ACCESSORY DRAWINGS)
- 5. MAKE-UP WATER PRESSURE 20 psi MIN [137 kPa], 50 psi MAX [344 kPa]
- 6. 3/4" [19MM] DIA. MOUNTING HOLES. REFER TO RECOMMENDED STEEL SUPPORT DRAWING
- 7. DIMENSIONS LISTED AS FOLLOWS: ENGLISH FT-IN [METRIC] [mm]

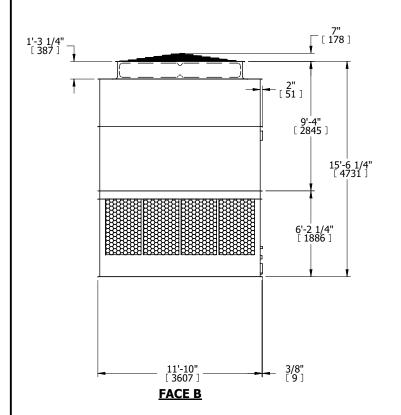
## **FACE C**

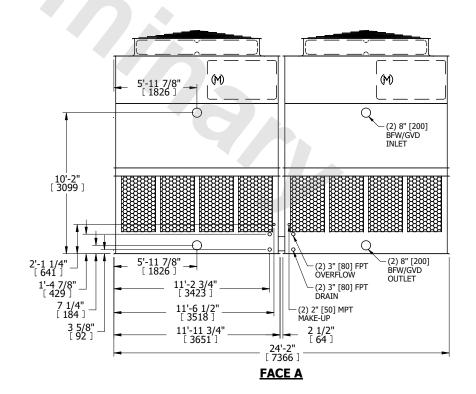
FACE B PLAN VIEW



FACE D

**FACE A** 





SHIPPING WEIGHT 15880 lbs+ [7205] kg+ OPERATING WEIGHT 28300 lbs+ [12840] kg+ HEAVIEST SECTION WEIGHT 5400 lbs+ [2450] kg+ NO. OF SHIPPING SECTIONS 4 DRAWN BY: KDS