UNIT	COOLING TO	WER
MODEL #	AT 19-2H12	SCALE NTS

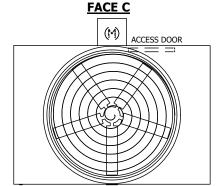
EVAPCO, INC. Evapeo

DWG. # T3091224-DRD-ST REV. SERIAL # DATE 3/20/2025

NOTES:

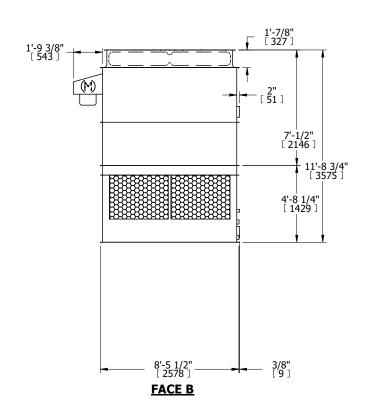
- 1. (M)- FAN MOTOR LOCATION
- 2. HÉAVIEST SECTION IS UPPER SECTION
- 3. MPT DENOTES MALE PIPE THREAD FPT DENOTES FEMALE PIPE THREAD BFW DENOTES BEVELED FOR WELDING GVD DENOTES GROOVED FLG DENOTES FLANGE
- 4. +UNIT WEIGHT DOES NOT INCLUDE ACCESSORIES (SEE ACCESSORY DRAWINGS)
- 5. MAKE-UP WATER PRESSURE
- 20 psi MiN [137 kPa], 50 psi MAX [344 kPa] 6. 3/4" [19MM] DIA. MOUNTING HOLES. REFER TO RECOMENDED STEEL SUPPORT DRAWING.
- 7. DIMENSIONS LISTED AS FOLLOWS: ENGLISH FT-IN [METRIC] [mm]

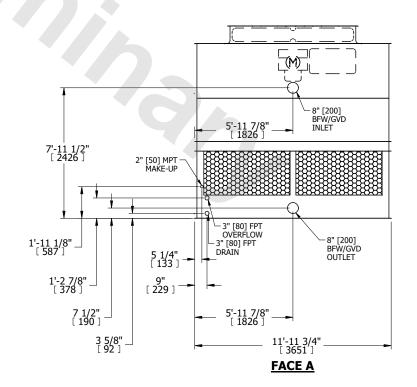




FACE D

FACE A





SHIPPING WEIGHT 5190 lbs+ [2355] kg+ OPERATING WEIGHT 9050 lbs+ [4110] kg+ HEAVIEST SECTION WEIGHT 3430 lbs+ [1560] kg+ NO. OF SHIPPING SECTIONS 2 DRAWN BY: JLG