UNIT	COOLING TOWER	
MODEL #	AT 212-4N28	SCALE NTS

EVAPCO, INC. Evapco

DWG. #
SERIAL #

T3122848-DRE-ST REV. -

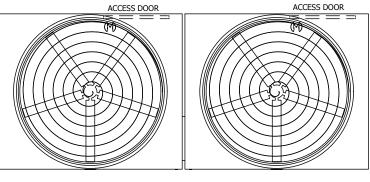
DATE 3/11/2025

NOTES:

- 1. (M)- FAN MOTOR LOCATION
- 2. HÉAVIEST SECTION IS UPPER SECTION
- 3. MPT DENOTES MALE PIPE THREAD FPT DENOTES FEMALE PIPE THREAD BFW DENOTES BEVELED FOR WELDING GVD DENOTES GROOVED FLG DENOTES FLANGE
- 4. +UNIT WEIGHT DOES NOT INCLUDE ACCESSORIES (SEE ACCESSORY DRAWINGS)
- 5. MAKE-UP WATER PRESSURE 20 psi MIN [137 kPa], 50 psi MAX [344 kPa]
- 6. 3/4" [19MM] DIA. MOUNTING HOLES. REFER TO RECOMMENDED STEEL SUPPORT DRAWING
- 7. DIMENSIONS LISTED AS FOLLOWS: ENGLISH FT-IN [METRIC] [mm]

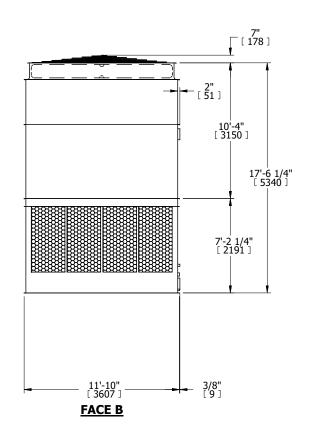
FACE C

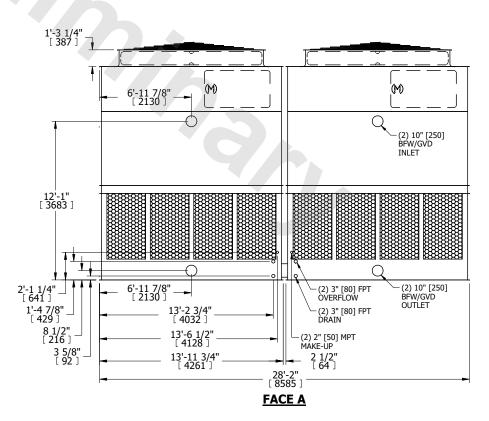
FACE B



FACE D

FACE A





SHIPPING WEIGHT 20220 lbs+ [9175] kg+ OPERATING WEIGHT 34880 lbs+ [15825] kg+ HEAVIEST SECTION WEIGHT 7060 lbs+ [3205] kg+ NO. OF SHIPPING SECTIONS 4 DRAWN BY: KDS