UNIT	COOLING TOWER	
MODEL #	AT 39-3I42	SCALE NTS

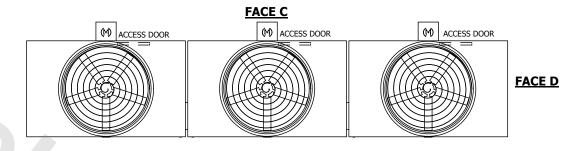


DWG. # T3094236-DRD-ST REV. SERIAL # DATE 3/15/2025

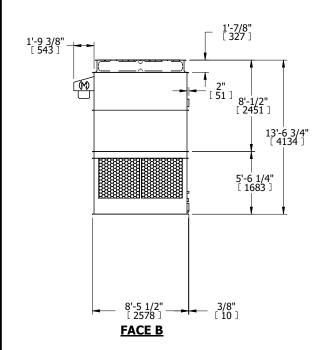
NOTES:

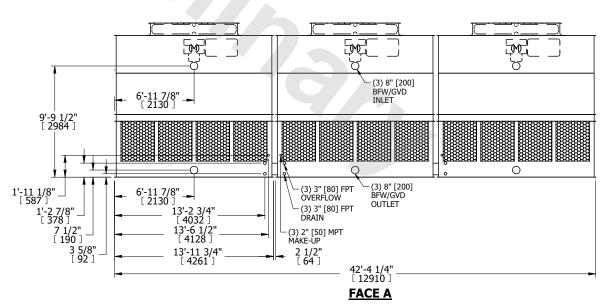
- 1. (M)- FAN MOTOR LOCATION
- 2. HEAVIEST SECTION IS UPPER SECTION
- 3. MPT DENOTES MALE PIPE THREAD FPT DENOTES FEMALE PIPE THREAD BFW DENOTES BEVELED FOR WELDING GVD DENOTES GROOVED FLG DENOTES FLANGE
- 4. +UNIT WEIGHT DOES NOT INCLUDE ACCESSORIES (SEE ACCESSORY DRAWINGS)
- 5. MAKE-UP WATER PRESSURE 20 psi MIN [137 kPa], 50 psi MAX [344 kPa]
- 6. 3/4" [19MM] DIA. MOUNTING HOLES. REFER TO RECOMENDED STEEL SUPPORT DRAWING.
- 7. DIMENSIONS LISTED AS FOLLOWS: ENGLISH FT-IN [METRIC] [mm]





FACE A





SHIPPING 18750 lbs+ [8505] kg+ OP N

OPERATING WEIGHT

32280 lbs+ [14645] kg+

HEAVIEST SECTION WEIGHT

4120 lbs+ [1870] kg+

NO. OF SHIPPING SECTIONS

DRAWN BY: JLG