UNIT COOLING TOWER		VER
MODEL #	AT 312-4L60	SCALE NTS

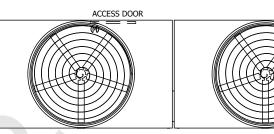
EVAPCO, INC. Evapeo

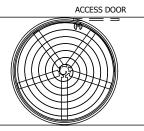
DWG. # REV. T3126048-DRD-ST DATE 3/20/2025 SERIAL #

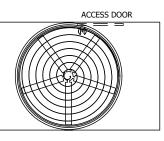
NOTES:

- 1. (M)- FAN MOTOR LOCATION
- 2. HÉAVIEST SECTION IS UPPER SECTION
- 3. MPT DENOTES MALE PIPE THREAD FPT DENOTES FEMALE PIPE THREAD BFW DENOTES BEVELED FOR WELDING **GVD DENOTES GROOVED** FLG DENOTES FLANGE
- 4. +UNIT WEIGHT DOES NOT INCLUDE ACCESSORIES (SEE ACCESSORY DRAWINGS)
- 5. MAKE-UP WATER PRESSURE 20 psi MIN [137 kPa], 50 psi MAX [344 kPa]
- 6. 3/4" [19MM] DIA. MOUNTING HOLES. REFER TO RECOMMENDED STEEL SUPPORT
- 7. DIMENSIONS LISTED AS FOLLOWS: **ENGLISH FT-IN** [METRIC] [mm]



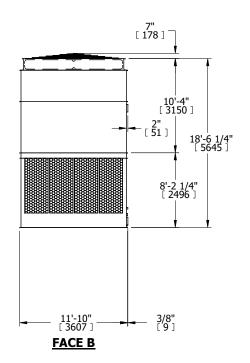


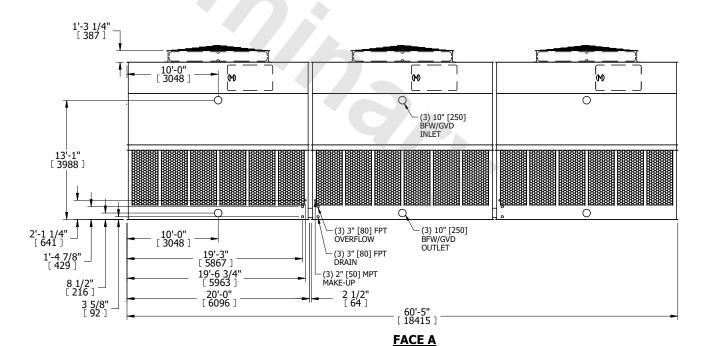




FACE D

FACE A





SHIPPING 39930 lbs+ [18115] kg+ WEIGHT

OPERATING WEIGHT

71130 lbs+ [32265] kg+

FACE B

PLAN VIEW

HEAVIEST SECTION WEIGHT

8890 lbs+ [4035] kg+

NO. OF SHIPPING SECTIONS

DRAWN BY: KDS