UNIT	JNIT COOLING TOWER	
MODEL #	AT 312-4L54	SCALE NTS

EVAPCO, INC. Evapeo

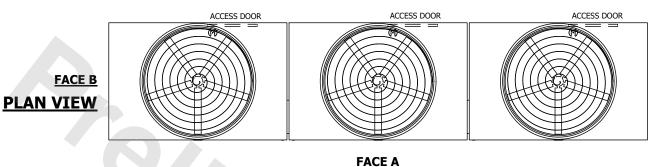
DWG. # T3125448-DRD-ST REV. SERIAL # DATE 3/20/2025

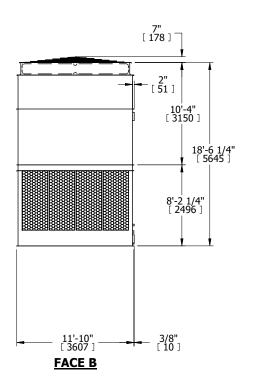
FACE D

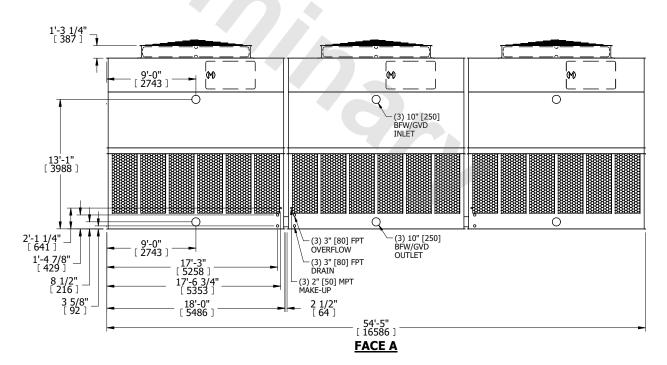
NOTES:

- 1. (M)- FAN MOTOR LOCATION
- 2. HEAVIEST SECTION IS UPPER SECTION
- 3. MPT DENOTES MALE PIPE THREAD FPT DENOTES FEMALE PIPE THREAD BFW DENOTES BEVELED FOR WELDING GVD DENOTES GROOVED FLG DENOTES FLANGE
- 4. +UNIT WEIGHT DOES NOT INCLUDE ACCESSORIES (SEE ACCESSORY DRAWINGS)
- 5. MAKE-UP WATER PRESSURE 20 psi MIN [137 kPa], 50 psi MAX [344 kPa] 6. 3/4" [19MM] DIA. MOUNTING HOLES.
- 6. 3/4" [19MM] DIA. MOUNTING HOLES.
 REFER TO RECOMMENDED STEEL SUPPORT
 DRAWING
- 7. DIMENSIONS LISTED AS FOLLOWS: ENGLISH FT-IN [METRIC] [mm]

FACE C







SHIPPING WEIGHT 37530 lbs+ [17025] kg+ OPERATING WEIGHT 65340 lbs+ [29640] kg+ HEAVIEST SECTION WEIGHT 8330 lbs+ [3780] kg+ NO. OF SHIPPING SECTIONS 6 DRAWN BY: KDS