UNIT **COOLING TOWER** SCALE NTS MODEL # AT 217-4L12

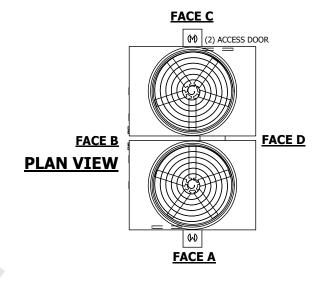
EVAPCO, INC. Evapco

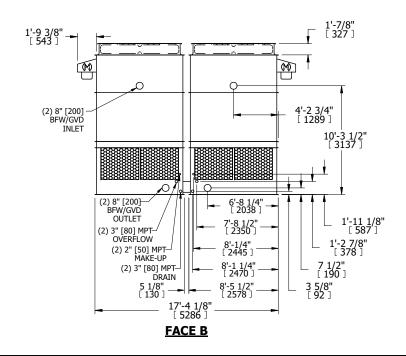


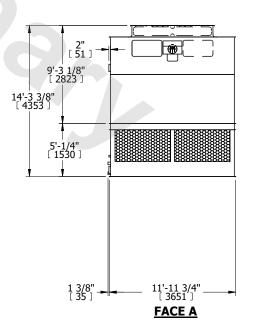
DWG. # REV. T3171248-DRG-ST DATE 9/20/2024 SERIAL #

NOTES:

- 1. (M)- FAN MOTOR LOCATION
- 2. HEAVIEST SECTION IS UPPER SECTION
- 3. MPT DENOTES MALE PIPE THREAD FPT DENOTES FEMALE PIPE THREAD BFW DENOTES BEVELED FOR WELDING **GVD DENOTES GROOVED** FLG DENOTES FLANGE
- 4. +UNIT WEIGHT DOES NOT INCLUDE ACCESSORIES (SEE ACCESSORY DRAWINGS)
- 5. MAKE-UP WATER PRESSURE 20 psi MIN [137 kPa], 50 psi MAX [344 kPa]
- 6. 3/4" [19MM] DIA. MOUNTING HOLES. REFER TO RECOMMENDED STEEL SUPPORT **DRAWING**
- 7. DIMENSIONS LISTED AS FOLLOWS: **ENGLISH FT-IN** [METRIC] [mm]







SHIPPING OPERATING 12400 lbs+ [5625] kg+ WEIGHT WEIGHT

20120 lbs+ [9130] kg+

HEAVIEST SECTION WEIGHT

4350 lbs+ [1975] kg+

NO. OF SHIPPING SECTIONS

DRAWN BY: KDS