UNIT	COOLING TOWER	
MODEL #	AT 220-3I18	SCALE NTS

EVAPCO, INC. Evapeo

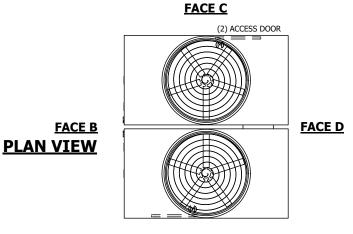
DWG. # T36M1836-DRF-ST REV. SERIAL # DATE 9/17/2024

NOTES:

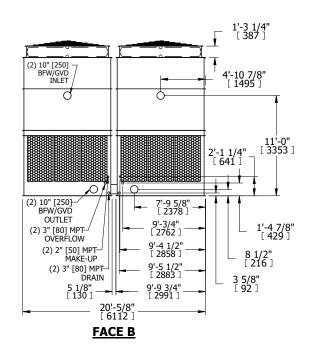
- 1. (M)- FAN MOTOR LOCATION
- 2. HEAVIEST SECTION IS UPPER SECTION
- 3. MPT DENOTES MALE PIPE THREAD FPT DENOTES FEMALE PIPE THREAD BFW DENOTES BEVELED FOR WELDING GVD DENOTES GROOVED FLG DENOTES FLANGE
- 4. +UNIT WEIGHT DOES NOT INCLUDE
- ACCESSORIES (SEE ACCESSORY DRAWINGS)
- 5. MAKE-UP WATER PRESSURE
- 20 psi MIN [137 kPa], 50 psi MAX [344 kPa]
- 6. 3/4" [19MM] DIA. MOUNTING HOLES. REFER TO RECOMENDED STEEL SUPPORT DRAWING.
- 7. DIMENSIONS LISTED AS FOLLOWS:

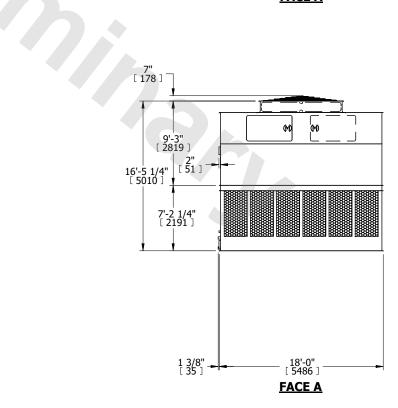
ENGLISH FT-IN [METRIC] [mm]











SHIPPING WEIGHT 20480 lbs+ [9290] kg+ OPERATING WEIGHT 35680 lbs+ [16185] kg+ HEAVIEST SECTION WEIGHT 6330 lbs+ [2875] kg+ NO. OF SHIPPING SECTIONS 4 DRAWN BY: JLG